

EXP, EXV-CB and SXV-CB Technical Data High Lift Pallet Trucks/Electric Forklift Truck

EXP 14

EXP 16

EXP 20

EXV-CB 06

EXV-CB 10/Li-lon

EXV-CB 12/Li-lon

EXV-CB 16/Li-lon

SXV-CB 10/Li-lon







11	Manufacturer			STILL	STILL	STILL	STILL	STILL	STILL	STILL	STILL
2 1.2	Manufacturer's type designation			EXP 14	EXP 16	EXP 20	EXV-CB 06	EXV-CB 10/Li-lon	EXV-CB 12/Li-lon	EXV-CB 16/Li-lon	SXV-CB 10/Li-lon
<u>_</u>	Drive			Electric	Electric	Electric	Electric	Electric	Electric	Electric	Electric
B 1.4	Operator type			Pedestrian	Pedestrian	Pedestrian	Pedestrian	Pedestrian	Pedestrian	Pedestrian	Stand-on
	Rated capacity/rated load	0	ka	1400	1600	2000	600	1000	1200	1600	1000
·	Load centre distance	C	U	600	600	600	500	500	500	500	600
	Load distance	X		696 ^{1, 3}	686 ^{1, 3}	660 ^{1, 3}	107	107	107	107	170 ³
1.9	Wheel base	V		1406	1406	1406	914	1264	1264	1626	1129 (1145) ³
	Service weight incl. battery			1516	1556	1605	1725 ⁵	1861 5	1885 5	2085 5	2590 ³
2.2	Axle load, laden drive end/load e	end		1167/1749	1183/1972	1198/2406	560/1765 ⁵	635/2226 5	550/2535 ⁵	710/2975 5	910/2680 ³
Ψ	Axle load, unladen drive end/load e			1072/444	1086/470	1113/492	950/775 5	1099/7625	1100/785 5	1295/790 ⁵	1560/1030 ³
3.1	Tyres			Polyurethane	Polyurethane	Polyurethane	Polyurethane	Polyurethane	Polyurethane	Polyurethane	Tractothan
	Tyre size drive e	end	mm	Ø 230 x 90	Ø 230 x 90	Ø 230 x 90	Ø 230 x 100	Ø 230 x 100	Ø 230 x 100	Ø 230 x 100	Ø 254 x 115
3.3	Tyre size load e			Ø 85 x 85 (Ø 85 x 60) ²		Ø 85 x 85 (Ø 85 x 60) ²		Ø 4x 85 x 105	Ø 4x 85 x 105	Ø 4x 85 x 105	2x Ø 254 x 82
3.4	Support castor size		mm	Ø 100 x 40	Ø 100 x 40	Ø 100 x 40	-	-	-	-	-
3.5	Number of wheels (x = driven) drive end/load e	end		$1x + 1/2 (1x + 1/4)^2$	1x + 1/2 (1x + 1/4) ²	$1x + 1/2 (1x + 1/4)^2$	1x + 4	1x + 4	1x + 4	1x + 4	1x/2
3.6		end b ₁₀	mm	534	534	534	-	-	-	-	-
3.7		end b ₁₁	mm	1000/1200/1400	1000/1200/1400	1000/1200/1400	500	500	500	500	746
4.1	Tilt of mast/fork carriage forward/backw	ard α/β	٥	-	-	-	-	1/6	1/6	1/6	4/26
4.2	Height mast lowe	red h ₁	mm	See mast table	See mast table	See mast table	See mast table	See mast table	See mast table	See mast table	See mast table
4.3	Free lift	h ₂	mm	See mast table	See mast table	See mast table	See mast table	See mast table	See mast table	See mast table	See mast table
4.4	Lift	h ₃	mm	See mast table	See mast table	See mast table	See mast table	See mast table	See mast table	See mast table	See mast table
4.5	Height mast extend	ded h ₄	mm	See mast table	See mast table	See mast table	See mast table	See mast table	See mast table	See mast table	See mast table
4.7	Height of overhead guard	h ₆	mm	-	-	-	-	-	-	-	1995 (2190)
4.9	Height drawbar in driving position min./m	ax. h ₁₄	mm	800/1250	800/1250	800/1250	740/1230	740/1230	740/1230	740/1230	
4.10	Height of wheel arms	h ₈	mm	80	80	80	-	-	-	-	-
4.15	Fork height, lowered	h ₁₃	mm	50	55	55	67	67	67	67	50
4.19	Overall length	l ₁		2071	2081	2107	2511	2861	2861	3223	26047
% 4.20	Length to face of forks	l ₂	mm	921 3, 4	931 3, 4	957 ^{3, 4}	1311	1661	1661	2023	1454 ⁷
돌 4.21	Overall width	b_1	mm	1170/1370/1570	1170/1370/1570	1170/1370/1570	790	790	790	790	828
4.22	Fork dimensions	s/e/I		35/100/1150	45/120/1150	45/120/1150	45/100/1200	45/100/1200	45/100/1200	45/100/1200	40/80/11508
	Fork carriage width	b ₃		820/980	820/980	820/980	1000	1000	1000	1000	650 ¹⁰
4.25	Distance of forks min./m	ax. b ₅		400/720 // 400/880	420/740 // 420/900	420/740 // 420/900	225/926	225/926	225/926	225/926	-
	Distance between wheel arms	b ₄		860/1060/1260	860/1060/1260	860/1060/1260	-	-	-	-	
	Ground clearance, centre of the wheel base	m_2	mm		30	30	38	38	38	38	60
	Aisle width for pallets 1000 x 1200 crossways	A _{st}		2588 4	25924	2605 4	2786	3136	3136	3296	2865 ⁷
	Aisle width for pallets 800 x 1200 lengthways	Ast		2559 ⁴	2566 ⁴	2587 4	2874	3224	3224	3384	2958 ⁷
	Turning radius	Wa		1715 4	1715 4	17154	1510	1860	1860	2220	1320 (1333) ³
	Length across wheel arms	l ₇		1739	1739	1739	-	-	-	-	-
5.1	Travel speed laden/unlad		km/h		6/6	6/6	5/6	5/6	5/6	5/6	8/12
	Lift speed laden/unlad			0.16/0.30	0.15/0.30	0.15/0.30	0.15/0.3	0.15/0.3	0.15/0.3	0.15/0.3	0.25/0.42 (0.21/0.43) ³
5.3	Lowering speed laden/unlad			0.40/0.35	0.40/0.35	0.31/0.31	0.45/0.35	0.45/0.35	0.45/0.35	0.45/0.35	0.25/0.22 (0.44/0.32)3
-	Max. gradeability kB 5 laden/unlace	ien	%	8/23	8/23	8/23	4/4	4/4	4/4	4/4	8/15
	Service brake		1355	Electromagnetic	Electromagnetic	Electromagnetic	Electromagnetic	Electromagnetic	Electromagnetic	Electromagnetic	Electromagnetic
	Drive motor, rating S2 = 60 min			2.3	2.3	2.3	2.3	2.3	2.3	2.3	3.0
6.2	Lift motor, rating at S3 = 15%		KW	3.2	3.2	3.2	2.2	3.2	3.2	3.2 4PzS	5.7
()	Battery according to DIN 43531/35/36 A, B, C, no)//A!	3PzS	3PzS	3PzS 24/345	3PzS 24/375	3PzS	3PzS		3PzS
()	Battery voltage/rated capacity K ₅			24/345 288	24/345 288	24/345	24/3/5	24/375 288	24/375 288	24/400 377	24/300 230
	Battery weight (±5%, depends on make)		kg kWh/h		1.15	1.44	0.72	1.19	1.19	1.45	230
6.6	Energy consumption according to VDI cycle		KWN/N	AC control	AC control	AC control	O.72 AC control	AC control	AC control	AC control	AC control
8.4	Drive control Sound pressure level at driver's ear		dB(A)		AC control ≤66	AC control ≤66	63	AC control	AC control	AC control	<70
~ 0.4	Southur pressure level at UTIVELS eat		np(A)	200	200	200	US	01	UI	υı	\/U

¹ With telescopic and HiLo mast: +26 mm

² With tandem rollers

³ Value with triplex mast

⁴ Without creep speed: +12 mm

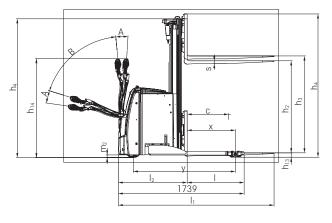
⁵ With lateral battery change

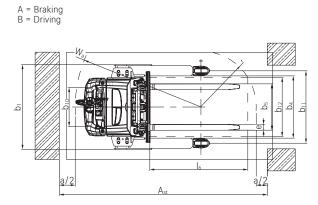
⁶ With optional, inclinable fork carriage

⁷ With optional fork tilt, side shifters or fork adjusters: +48 mm

With optional, inclinable fork carriage and side shifters as well as fork adjusters: 40/100/1150
 Not available in combination with optional inclinable fork carriage, side shifters or fork adjusters

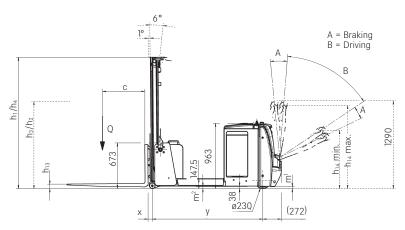
¹⁰ With optional fork tilt, side shifters or fork adjusters: 800 mm

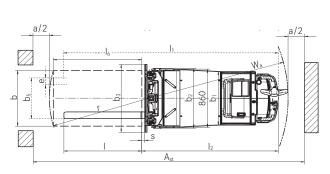




Side view EXP

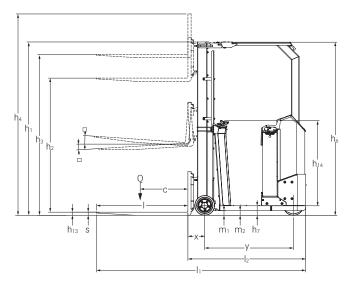
Top view EXP

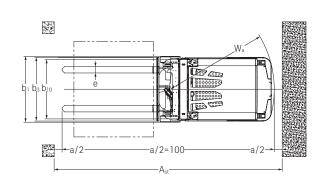




Side view EXV-CB

Top view EXV-CB





Side view SXV-CB

Top view SXV-CB

EXP/EXV-CB High Lift Pallet Trucks and SXV-CB Electric Forklift Truck Mast Tables



				Telesc	opic						HiLo						Triplex	(
	Height	h_1	mm	1415 ¹	1665 ¹	1915	2115	2365	2565	2815	1415 ¹	1665 ¹	1915	2115	2365	2565	1665 ¹	1915	2065	2265	2315
	Mast height with initial lift applied	h ₁ ′	mm	1490	1740	1990	2190	2440	2640	2890	-	-	-	-	-	-	-	-	-	-	-
14	Free lift	h ₂ ²	mm	-	-	-	-	-	-	-	776	1026	1276	1476	1726	1926	1026	1276	1426	1626	1676
盗	Free lift	h ₂ ³	mm	150	150	150	150	150	150	150	-	-	-	-	-	-	-	-	-	-	-
	Lift	h ₃	mm	1844	2344	2844	3244	3744	4144	4644	1844	2344	2844	3244	3744	4144	3516	4266	4716	5316	5466
	Height mast extended	h ₄ ⁴	mm	2480	2980	3480	3880	4380	4780	5280	2480	2980	3480	3880	4380	4780	4152	4902	5352	5952	6102

				Telesc	opic		HiLo			Triplex		
	Height	h_1	mm	1915	2115	2365	1915	2115	2365	1665 1	1915	2065
0	Mast height with initial lift applied	h ₁ ′	mm	1990	2190	2440	-	-	-	-	-	-
EXP 20	Free lift	$h_2^{\ 2}$	mm	-	-	-	1286	1486	1736	1036	1286	1436
Ω	Free lift	h ₂ ³	mm	150	150	150	-	-	-	-	-	-
	Lift	h ₃	mm	2684	3084	3584	2684	3084	3584	3276	4026	4476
	Height mast extended	h ₄ ⁴	mm	3310	3710	4210	3310	3710	4210	3902	4652	5102

				Telesc	opic			HiLo				Triplex
	Height	h_1	mm	1515	1765	2015	2215	1440	1690	1940	2140	1690
3B 06	Mast height with initial lift applied	h ₁ ′	mm	1590	1840	2090	2290	-	-	-	-	-
Ş	initial lift applied Free lift Lift	h ₂	mm	150	150	150	150	879	1129	1379	1579	1129
ы	Lift	h ₃	mm	1924	2424	2924	3324	1924	2424	2924	3324	3516
	Height mast extended	h ₄	mm	2485	2985	3485	3885	2485	2985	3485	3885	4077

				Telesc	opic				HiLo					Triplex
	Height	h_1	mm	1515	1765	2015	2215	2465	1440	1690	1940	2140	2390	1690
CB 10	Mast height with initial lift applied	h ₁ ′	mm	1590	1840	2090	2290	2540	-	-	-	-	-	-
Ş	Free lift Lift	h ₂	mm	150	150	150	150	150	879	1129	1379	1579	1829	1129
Ω	Lift	h ₃	mm	1924	2424	2924	3324	3824	1924	2424	2924	3324	3824	3516
	Height mast extended	h ₄	mm	2485	2985	3485	3885	4385	2485	2985	3485	3885	4385	4077

				Telesc	opic					HiLo						Triplex	(
XV-C	Height	h ₁	mm	1515	1765	2015	2215	2465	2665	1440	1690	1940	2140	2390	2590	1690	1940
	Mast height with initial lift applied	h ₁ ′	mm	1590	1840	2090	2290	2540	2740	-	-	-	-	-	-	-	-
	Free lift	h ₂	mm	150	150	150	150	150	150	879	1129	1379	1579	1829	2029	1129	1379
	Lift	h ₃	mm	1924	2424	2924	3324	3824	4224	1924	2424	2924	3324	3824	4224	3516	4266
	Height mast extended	h ₄	mm	2485	2985	3485	3885	4385	4785	2485	2985	3485	3885	4385	4785	4077	4827

				Telesc	opic					HiLo						Triplex	(
	Height	h_1	mm	1515	1765	2015	2215	2465	2665	1440	1690	1940	2140	2390	2590	1690	1940
3B 16	Mast height with initial lift applied	h ₁ ′	mm	1590	1840	2090	2290	2540	2740	2740	-	-	-	-	-	-	-
EXV-CB	Free lift	h_2	mm	150	150	1502	150	150	150	879	1129	1379	1579	1829	2029	1129	1379
ĹΩ	Lift	h ₃	mm	1844	2344	2844	3244	3744	4144	1844	2344	2844	3244	3744	4144	3516	4266
	Height mast extended	h ₄	mm	2405	2905	3405	3805	4305	4705	2405	2905	3405	3805	4305	4705	4077	4827

				Single		HiLo			Triplex		
0	Height	h ₁	mm	1990 ⁷	2190	1990 ⁵	2190	2390	1990 ⁷	2190	2390
	Free lift	h ₂	mm	1430 5	1630 ⁵	1430 5	1630 ⁵	1860 ⁵	1430 5	1630 ⁵	1830 ⁵
	Lift	h ₃	mm	1460	1660	2810	3210	3610	4180	4780	5380
S	Height mast extended	h ₄	mm	2050 ⁶	2250 ⁶	3470 ⁶	3870 ⁶	4270 ⁶	4840 ⁶	5440 ⁶	6040 ⁶

¹ Mast not recommended for daily battery change

² With load backrest: -537 mm

³ With increased height mast h₁'
⁴ With load backrest: +537 mm

⁵ With optional fork tilt, side shifters or fork adjusters: -100 mm ⁶ With optional fork tilt, side shifters or fork adjusters: +100 mm

⁷ In combination with low overhead guard

EXP and EXV-CB High Lift Pallet Trucks Detailed Photos



Safety as standard: depending on tiller angle, speed is automatically adapted to the distance between the operator and the truck (OptiSpeed) $^{\rm 1,\,2}$



Precise in any situation: thanks to creep speed it is possible to manoeuvre in the most confined of spaces $^{\rm I}$



High handling capacity up to 2,000 kg and lifting heights of up to 5,466 mm $^{\rm 1}$



All-rounder: self-supporting and adjustable forks allow the handling of different pallet types $^{\rm 1,\,2}$



Innovative battery plug lock enables fast battery replacement, without the risk of jamming $^{\rm 2}$



Safe load handling thanks to mast tilt fitted as standard $^{\rm 2}$

 $^{^{\}rm 1}$ Here e.g. EXP // $^{\rm 2}$ Here e.g. EXV-CB

EXP/EXV-CB High Lift Pallet Truck and SXV-CB Electric Forklift Truck Detailed Photos



Hands free: practical storage compartments and a writing pad with built-in clipboard $^{\rm 1,\,2}$



Everything in view, all the time: colour display with a range of language-independent symbols shows you all of the important functions at a glance $^{\rm 2}$



Robust overhead guard with steel struts for optimised visibility and increased safety $\ensuremath{^3}$



Fast and safe entry and exit thanks to low step height 3



Compact dimensions facilitate working in confined spaces $^{\rm 3}$



Different loads can be flexibly handled with cantilever forks $^{\rm 3}$

EXP High Lift Pallet Truck Flexibility meets innovation

Maximum flexibility: different pallet types and accessory equipment can be used

Optimum utilisation of storage space: high storage compaction due to very high residual load capacity

Everything in view, all the time: colour display with a range of language-independent symbols shows you all of the important functions at a glance



EXP

Stronger and more intelligent than the rest – that is the STILL EXP 14-20 high lift pallet truck. Two of its stand-out features are the enormous residual load capacity and the smart colour display. The latter provides the operator with basic information, the truck status or the battery charge at a glance at all times, and different language-independent symbols provide optimum support in operation. The smart and extremely mobile warehouse organiser moves pallets weighing up to 2,000 kg quickly, safely and reliably. Through self-supporting and adjustable forks different pallets can be used. With optional hydraulic functions accessory equipment can be used as well. An unprecedented reloading of pallets can be achieved thanks to the powerful and low-maintenance motor and the precise control elements, which are

suitable for either left- or right-handed operators. The letters EXP are not only synonymous with quick goods handling, but also with safe goods handling. The optional load capacity display shows what is possible. The curved tiller shape and the sensitive impact plate protect the driver, and the EXP stops automatically when the tiller is released – even on ramps. The OptiSpeed tiller also adjusts the speed of the EXP to the distance from the operator, while the Curve Speed Control system regulates the speed around bends. This high lift pallet truck, which is as strong as it is smart, allows you to always keep your flow of goods safely under control; from transporting loads within the prestorage area to operating the shelving system.



EXV-CB High Lift Pallet Truck and SXV-CB Electric Forklift Truck Flexibility meets innovation

Secure goods transport: mast tilt for easy and secure handling of load carriers

Maximum flexibility: different pallets and attachments can be used

Optimal manoeuvrability and ergonomics thanks to electrical steering unit and OptiSpeed tiller



EXV-CB

Load lifting easier than ever before: with the EXV-CB high lift pallet truck, you can lift pallets and carriers of any kind. The cantilever forks allow you to expand your functionality using a range of accessories. A lifting capacity of up to 1,600 kg combined with lifting heights up to 4.2 m guarantee optimal storage consolidation and handling capacity. The electrical steering unit and the smart STILL tiller ensure intuitive and equally fatigue-free operation. Proportional valve technology ensures precision right to the fork tips, enabling precise lifting and

lowering and thereby noticeably simplifying load handling. The STILL OptiSpeed tiller guarantees optimal safety and automatically adjusts the driving speed in accordance with the tiller angle. With the webbased FleetManager option, you can easily integrate the EXV-CB into your fleet: Who may use which high lift pallet truck and for which tasks? How is the EXV-CB's capacity being utilised? When was it involved in an accident? All in all, the EXV-CB is as versatile as a Swiss army knife, optimising your workflow from the pre-storage area to the shelves.

A versatile all-rounder: compact dimensions, intuitive operation and outstanding availability ensure a high level of stability and therefore a wide range of potential applications

Manoeuvrability in confined spaces: small turning radius and narrow aisle width

Ergonomic workplace: comfortable driver's seat and fatiguefree load handling thanks to speed-dependent steering without readjusting hand position



SXV-CB

The SXV-CB is a reliable all-rounder for a range of applications. The electric forklift truck is extremely compact and particularly stable when cornering thanks to excellent weight distribution and automatic speed restriction. With its narrow aisle width and small turning radius, it is also extremely manoeuvrable in the tightest of spaces. It can effortlessly lift up to 1,000 kilograms on its cantilever forks. The SXV-CB is user-friendly, and, thanks to its speed-dependant steering, can be controlled with precision and efficiency with minimal effort. There is also the option of integrating a second control panel for added convenience when reversing. This facilitates forward and reverse driving with left- and right-handed operation, without having to turn your body too far. Speaking of comfort: Drivers love the SXV-CB for its ergonomics, which guarantee fatigue-free load handling. This is

ensured by the comfortable stand-on workplace which offers plenty of space to move, the upholstered backrest, the low step height of 120 mm on each side and the ergonomic steering and operation without needing to alter your hand position. The unrestricted view of the warehouse and load provide a high level of working comfort, as well as safety. After all, where the driver effortlessly has everything in view, driver, surroundings, load and vehicle are kept safe. The robust overhead guard also contributes to safety, while the optionally configurable warning light aids visibility in warehouse traffic. This means that the SXV-CB provides an answer to many common issues in warehouse management and is your powerful and versatile partner for stacking, transportation, order picking, or loading and unloading.



Simply easy

- Fatigue-free operation: precise and smooth electrical steering unit
- Unobstructed view when driving: free view mast and centrally positioned tiller
- Precise control in the narrowest spaces: sensitive proportional valve control and optional creep speed function
- Drive, steer and lift with just one hand: ergonomic and intuitive operation for left and right handers



Simply powerful

- Optimal utilisation of storage space: high lift heights and residual load capacities
- The right driving programme for all situations: outstanding efficiency or maximum handling capacity thanks to ECO, BOOST or Blue-Q
- Maximum handling capacity: powerful, reliable and low-maintenance
 AC drive motor
- Always ready for use: li-ion battery with a capacity of between 300 Ah and 500 Ah and straightforward lateral battery change



Simply safe

- OptiSpeed tiller adjusts speed automatically depending on the distance between the operator and the truck
- Safety in mind: optional load capacity display shows the operator the current mast height and the corresponding residual load capacity of EXV-CB and EXP
- Safe cornering: Curve Speed Control automatically adjusts speed to the steering angle when cornering



Simply flexible

- For all pallet types: adjustable forks enable handling of a wide range of pallets
- For all load carriers: thanks to the self-supporting forks, closed carriers can also be lifted with ease
- Individually expandable: up to two additional hydraulic functions for attachments



Simply connected

- Manage online: with FleetManager, you can link the forklift truck to a web-based application
- Suitable for multiple operators: define several forklift truck users with different operator profiles
- All trucks under control: fleets can be analysed based on need using comprehensive data
- Information at a glance: modern easy-to-follow colour display



EXP/EXV-CB High Lift Pallet Trucks and SXV-CB Electric Forklift Truck Equipment Variants



		EXP 14/16/20	EXV-CB 06	EXV-CB 10/12/16	SXV-CB 10
	Display and operating unit with colour display for selection of driving programme	•	•	•	•
	Easy-grip tiller for left and right-handed operators	•	•	•	_
	Electrical steering unit	•	•	•	0
	Additional hydraulic functions for using attachments	0	0	0	0
	Load capacity display	0	_	_	
	Straddle forks for picking up closed pallets	•	_	_	_
	Mast tilt	_	_	•	0
_	High-performance AC drive motor	•	•	•	•
General	Cold storage version	0	0	0	
g	Accessory bar	0	0	0	_
	Electric preparation for data terminal	0	0	0	0
	Data transfer via Bluetooth or GPRS	0	0	0	_
	Flashing warning light under overhead guard	0	0	0	0
	Safety Light	0	0	0	0
	One-handed operation	0	0	0	•
	Dual operation	0	0	0	0
	360-degree steering - basic including indicator lights	_	_	_	0
	Telescopic mast	0	0	0	0
	HiLo mast	0	0	0	0
Mast	Triplex mast	0	0	0	0
_	Mast protective grille	•	0	0	0
	Protective mast screen made of polycarbonate	0	•	•	•
"	Load roller tyres, polyurethane, single	•	_	_	_
Tyres	Load roller tyres, polyurethane, tandem	0	•	•	_
_	Drive wheel for flat surfaces	•	•	•	•
	OptiSpeed-tiller: maximum driving speed controlled by the tiller angle	•	•	•	_
	Curve Speed Control	0	0	0	•
	Access authorisation (key)	•	•	•	•
>	Access authorisation (digicode)	0	0	0	_
Safety	FleetManager: access authorisation, shock detection, reports	0	0	0	_
S	Silent running and lifting/lowering with vertical tiller	0	_	_	_
	Folding side guard on the left-hand side of the truck	_	_	_	0
	Panoramic mirror inside the vehicle, mounted magnetically	_	_	_	0
	Load backrest	0	0	0	0
	Battery compartment for battery up to 300 Ah	_	_	_	0
	Battery compartment for battery up to 375 Ah	•	_	•	_
Battery	Lateral battery change with roller track	_	•	•	0
Batt	Battery compartment for battery up to 500 Ah	_	_	0	_
	Li-ion battery	_	_	0	0
	Built-in charger	0	_	_	_

[●] Standard ○ Option — Not available



STILL GmbH

Berzeliusstr. 10

22113 Hamburg

Germany

Tel.: +49 40 73 39 20 00

Fax: +49 40 73 39 20 01

info@still.de

For further information please visit

www.still.eu

STILL is certified in the following areas: Quality management, occupational safety, environmental protection and energy management.

